

87045 LIMOGES Cedex

Phone: 05 55 06 87 87 - Fax: 05 55 06 88 88

Floor ducts & finishing accessories

Number(s): 032800/01/02/03/05/06/07/10, 030091/92/93, 030011/12/13/18/19, 010770/71/72/74, 010690.



CONTENTS

1. Range 1 to 3
2. Finishing Accessories 3 to 5
3. Implementation 5
4. Technical characteristics 6
5. Material characteristics 6

PAGES

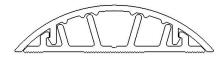
1. RANGE

The floor duct distribution system provides:

- distribution, protection and branching of different wires and cables in an electrical installation
- profiles, finishing and routing accessories (end cap, flat angle, junction box, cover joint)
- optimum reliability and safety through compliance with standard NF EN 50085-2-2

For creating a link between a profile, column, mini-column or floor unit.

1.1. Floor duct 50x12 mm Cat. No. 030092



Supplied in lengths of 2 m, packs of 54 m

To be cut with saw (metal type saw) and cutting box (Cat. No. 030698)

Body and cover made solid by snap-fitting (removable using tool, e.g. screwdriver, etc.)

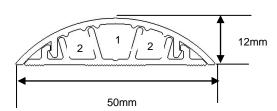
3 compartments

Colour, grey RAL 7030

1. RANGE (continued)

1.1. Floor duct 50x12 mm Cat. No. 030092 (continued)

Overall dimensions:



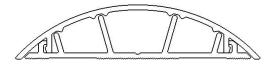
Cabling capacity:

50x12 mm	Useful cross- section mm² per compartment	Cable Ø Max (mm)
1	70	9
2	40	6
2	40	6

50x12 mm	1.5 mm²	2.5 mm²	4 mm²	6 mm²	UTP FTP Cat. 6
1	4	3	2	2	1
2	2	1	1	1	0
2	2	1	1	1	0

1. RANGE (continued)

1.2. Floor duct 75x18 mm, Cat. No. 030091/030093



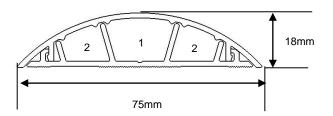
Supplied in lengths of 2m, packs of 36m

To be cut with saw (metal type saw) and cutting box (Cat. No. 030698)

Body and cover made solid by snap-fitting (removable using tool, e.g. screwdriver, etc.)

- 3 compartments
- 2 finitions:
 - PVC colour grey RAL 7030 ref. 030093
 - Aluminium (body in PVC cover in aluminium) ref. 030091

Overall dimensions:



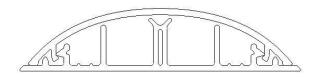
Cabling capacity:

75x18 mm	Useful cross- section mm² per compartment	Cable Ø Max (mm)
1	210	14
2	120	11
2	120	11

75x18 mm	1.5 mm²	2.5 mm²	4 mm²	6 mm²	UTP FTP Cat. 6
1	12	9	8	6	4
2	7	5	4	3	2
2	7	5	4	3	2

1. RANGE (continued)

1.3. Floor duct 92x20 mm, Cat. No. 032800



Supplied in lengths of 2m, packs of 20m

Granite cover.

Equipped with two adhesive strips for better hold on floor.

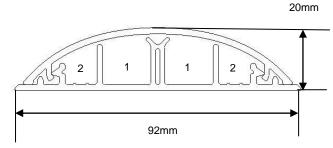
To be cut with saw (metal type saw) and cutting box (Cat. No. 030698)

Body and cover made solid by snap-fitting (removable using tool, e.g. screwdriver, etc.)

4 compartments

Colour, grey RAL 7016

Overall dimensions:



Cabling capacity:

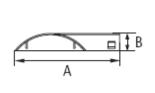
92x20 mm	Useful cross- section mm² per compartment	Cable Ø Max (mm)
1	210	14.5
1	210	14.5
2	100	9.5
2	100	9.5

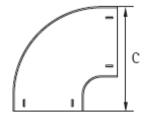
					UTP
92x20	1.5 mm ²	2.5 mm ²	4 mm ²	6 mm ²	FTP
mm					Cat. 6
1	12	9	8	6	4
1	12	9	8	6	4
2	6	4	3	2	1
2	6	4	3	2	1



2. FINISHING ACCESSORIES

2.1. Flat angle, Cat. Nos 030011/18 and 032802.





References	For flat angle	Dimensions in mm
030011	50x12 mm	A=53/B=14/C=84
030018	75x18 mm	A=79/B=19/C=116
032802	92x20 mm	A=/B=/C=

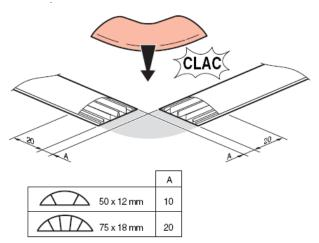
For joining with flat angle two pieces of floor duct of the same crosssection:

- avoids mitre cutting the profile
- compliance with the protection index
- improved styling (cut covered)
- mounting on skirting by snap-fitting
- can be installed after fitting profiles edge-to-edge, the remaining space takes the flat angle's plate

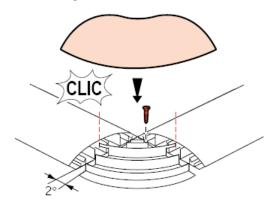
Colour, grey RAL 7030 for Cat. Nos 030011/18

Colour, grey RAL 7016 for Cat. No. 032802 Packs of 10 for Cat. Nos 030011/18, packs of 5 for Cat. No. 032802

For mounting with floor ducts 50x12 or 75x18mm



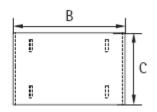
For mounting with floor ducts 92x20mm



2. FINISHING ACCESSORIES (continued)

2.2. Cover joint, Cat. Nos 030011/19 and 032803



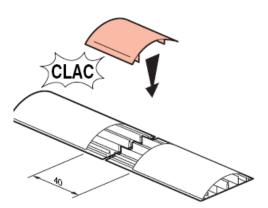


References	For cover joint	Dimensions in mm
030012	50x12 mm	A=14/B=52/C=50
030019	75x18 mm	A=19/B=78/C=50
032803	92x20 mm	A=/B=/C=

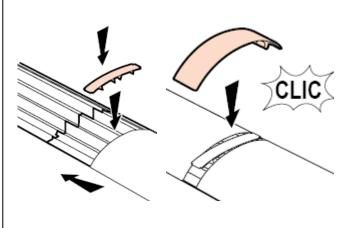
For end-to-end joining of two pieces of cover of the same cross-

- compliance with the protection index
- improved styling (cut covered)
- mounting on skirting by snap-fitting Colour, grey RAL 7030 for Cat. Nos 030012/19 Colour, grey RAL 7016 for Cat. No. 032803 Packs of 10

For mounting with floor ducts 50x12 or 75x18mm



For mounting with floor ducts 92x20mm



Created: 30/05/07 Data sheet: F00387EN/01 Updated: 21/04/16

La legrand

Floor ducts & finishing accessories

Number(s): Number(s): 032800/01/02/03/05/06/07/10, 030091/92/93, 030011/12/13/18/19, 010770/71/72/74, 010690.

2. FINISHING ACCESSORIES (continued)

2.3. Junction box, Cat. Nos 030013 and 032801.



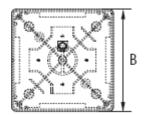
For routing in 4 directions with voltage separation for floor ducts of the same cross-section:

- compliance with the protection index
- improved styling (cut covered)
- screwed floor mounting

Colour, grey RAL 7030 for Cat. No. 030013 Colour, grey RAL 7016 for Cat. No. 032801 Packs of 4 for Cat. No. 030013, packs of 5 for Cat. No. 032801

Overall dimensions:

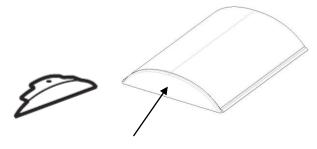




Dimensions:

References	Junction box for floor duct	Dimensions en mm
030013	50x12 mm and 75x18mm	A=34/B=110
032801	92x20 mm	A=40/B=178

2.4. End cap, Cat. No. 032807



For blanking the end of the floor duct, Cat. No. 032800

- compliance with the protection index
- improved styling Packs of 10

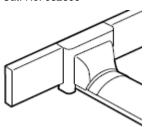
Mounting on profile body from front, by fitting-in and screwing.

Note, no end cap references for floor ducts 50x12 and 75x18mm

Colour, grey RAL 7016

2. FINISHING ACCESSORIES (continued)

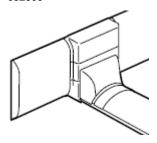
2.5. Connection for skirting mounted mini-trunking 60x20/75x20 mm Cat. No. 032805



For branching from mini-trunking 60x20/75x20 mm to floor duct Cat. No. 032800

- compliance with the protection index
- improved styling (cut covered)
- mounting on profile by snap-fitting
- Colour, white RAL 9003 Packs of 1

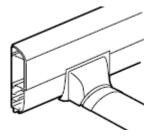
2.6. Connection for white skirting-trunking 80/120x20 mm Cat. No.



For branching from skirting-trunking 80/120x20 mm to floor duct Cat. No. 032800

- compliance with the protection index
- improved styling (cut covered)
- mounting on profile by snap-fitting
- Colour, white RAL 9003 Packs of 1

2.7. Connection for skirting-trunking 140x35 mm Cat. No. 032810



For branching from skirting-trunking 140x35 mm to floor duct Cat. No. 032800

- compliance with the protection index
- improved styling (cut covered)
- mounting on profile by snap-fitting
- Colour, white RAL 9003

Packs of 1

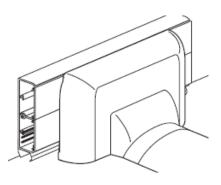
Data sheet: F00387EN/01 Updated: 21/04/16 Created: 30/05/07 **L7** legrand

Floor ducts & finishing accessories

Number(s): Number(s): 032800/01/02/03/05/06/07/10, 030091/92/93, 030011/12/13/18/19, 010770/71/72/74, 010690.

2. FINISHING ACCESSORIES (continued)

2.8. Branch to floor duct Cat. No. 010770/71/72/74



For branching from DLP trunking to floor duct Cat. No. 032800

- compliance with the protection index
- improved styling (cut covered)
- mounting on profile by snap-fitting
- Colour, white RAL 9003 Packs of 5

For use from DLP to floor duct:

Branches to floor duct Cat. Nos 010770/71/72/74 must be combined with floor duct extra Cat. No. 010690 (see below)

2.9. Floor duct DLP extra Cat. No. 010690.

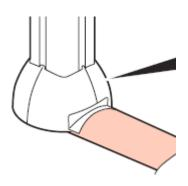


For completing the branching from DLP trunking to floor duct Cat. No. $032800\,$

- compliance with the protection index
- improved styling (cut covered)
- mounting on profile by snap-fitting
- Colour, white RAL 9003 Packs of 5

3. IMPLEMENTATION

3.1. Connection from mini-column Cat. No. 030742 to floor duct Cat. No. 032800



A mini-column can be connected to a floor duct Cat. No. 032800.

- compliance with the protection index
- improved styling (cut covered)
- mounting on mini-column cover by fitting-in
- Colour, white RAL 9003

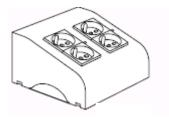
(the mini-column is supplied with the floor duct adapter)



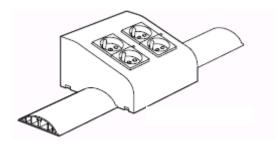
3.2. Connection of floor unit Cat. No. 031748/49 to floor duct Cat. No. 032800

A floor unit can be connected to a floor duct Cat. No. 032800.

Floor unit in single use:



Floor unit combined with floor duct:





4. TECHNICAL CHARACTERITICS.

Classification for distribution system by floor standard NF EN 50085-2-2 concerns systems for distributing currents in the floor (sunken or surface-mounted)

		On floor
6.2	Resistance to impact for installation and application	5 J
6.3	Minimum storage and transport temperature	- 25 °C
6.3	Minimum installation and application temperature	-5°C
6.3	Maximum application temperature	+ 60 °C
6.4	Resistance to flame propagation	Non propagating
6.5	Electrical continuity characteristics	Without continuity
6.6	Electrical insulating characteristics	Without electrical insulating characteristic
6.7	Degree of protection provided by enclosure	IP20
6.9	System access cover retention	With a tool
6.101	Floor treatment	Dry floor treatment
6.102	Resistance to a vertical load applied over a small surface area	750 N
6.103	Optional classification according to resistance to a vertical load applied over a large surface area	3000 N

Composition and function with distribution system on floor.

Dim. trunking	92 x 20 Cat.No 328 00	
Nbr of compartments	4	
	Distribution box Cat.No 328 01	
Accessories for ever floor trunking	Flat angle Cat.No 328 02	
Accessories for over floor trunking	Cover joint Cat.No 328 03	
	End cap Cat.No 328 07	
Mini column	White Cat.No 307 42	
Mini-column	Alu Cat.No 307 29	
Column modules	See on calalogue	

5. MATERIAL CHARACTERITICS.

For accessories (flat angles, end caps, junction boxes, cover joints, branches, adapters, extras)

Family: polyvinyl chloride PVC

For floor duct

Family: polyvinyl chloride PVC

Material PVC RAL 7030 for ref 03009/030093 and 030091 (only the body of ref. 030091 is in PVC) Material ALUMINIUM for the cover of ref. 030091

Material PVC RAL 7016 for ref 032800

Data sheet: F00387EN/01 Updated: 21/04/16 Created: 30/05/07

